Managing the risk from slugs and leatherjackets with the limited options now available

> Dr Andy Evans Pest Management & Leader of the Applied Practice Team

andy.evans@sruc.ac.uk


0131 535 4093











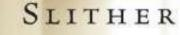


The state of some farm bathrooms leave a lot to be desired.....





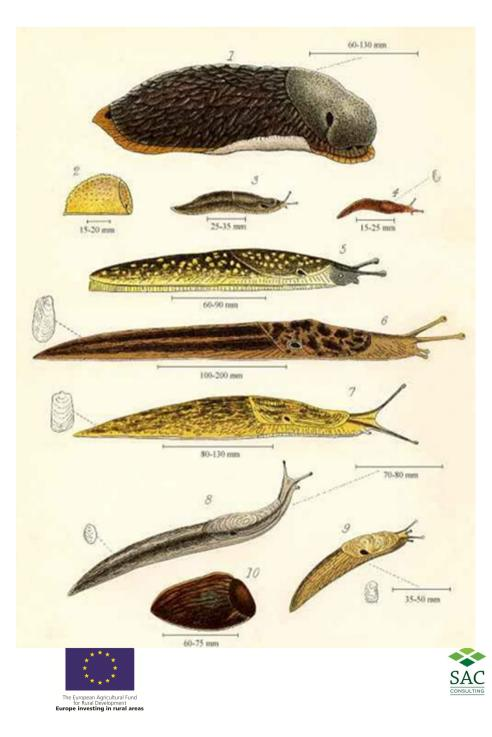








Scottish Government Riaghaltas na h-Alba gov.scot





Slugs will eat most crops







The European Agricultural Fund for Rural Development **Europe investing in rural areas**






Slug risk assessment













Assess the risk using bait traps prior to sowing

- 3-4 per trap likely risk of damage in wheat
- 1 per trap for winter rape or potatoes

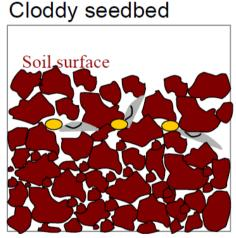
Bait with layers mash or Alpen

- Begin monitoring before planting
- Check traps (am) on several occasions, best if soil is damp

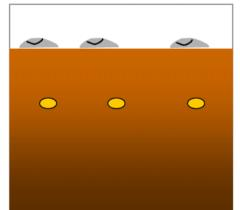
Slugs - management



- Minimum tillage gives considerable reduction in slug damage compared to direct-drilling
- Production of fine firm seedbeds is most important



Fine seedbed



- Drill a little deeper than normal (3-4cm) if seedbed is cloddy but not if crop is late sown
- In cloddy seedbeds with large slug populations effective slug control is difficult







Slugs are getting all the breaks

- The European Union voted to revoke the use of methiocarb in slug pellets, due to their risk to graineating farm birds a couple of years ago
- The other major slug pellet product used in the UK is Metaldehyde, but it has come under pressure because it has been found in watercourses at levels that often exceed recommended limits in drinking water
- The other active ingredient available to control slugs is ferric phosphate

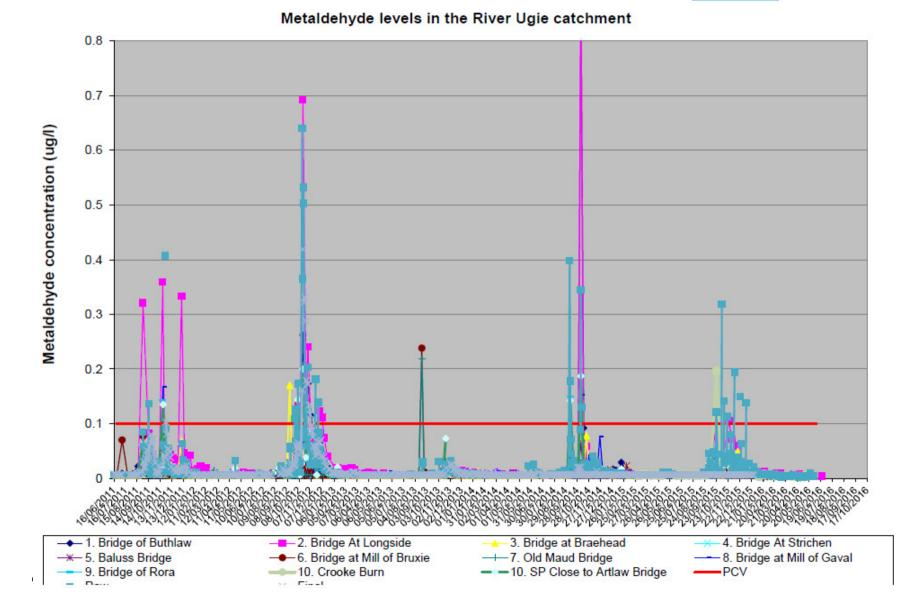






Water contamination by metaldehyde





Metaldehyde in drinking water Some Perspective

 Even with the highest concentrations of metaldehyde found in tap water, the average-size person would need to drink more than 1000 litres, or one tonne, of water each and every day of their lives to get near the 'acceptable daily intake' for metaldehyde



1,760 pints of IPA – a day!⁶⁹

Metaldehyde Stewardship Guidelines



- No metaldehyde pellets should be allowed to fall within a minimum of 10 metres of any field boundary or watercourse
- Maximum single application: **210 g metaldehyde a.i./ha**
- Maximum total dose rate from 1st August to 31st December:
 210 g metaldehyde a.i./ha
- Work out the total pellet application rate for the % of a.i. in your chosen metaldehyde product (slugpelletcalculator.co.uk)
- Maximum total dose rate: 700 g metaldehyde a.i./ha/calendar year (from any combination of metaldehyde products)
- Do not apply when heavy rain is forecast
- If drains are flowing do not apply metaldehyde slug pellets







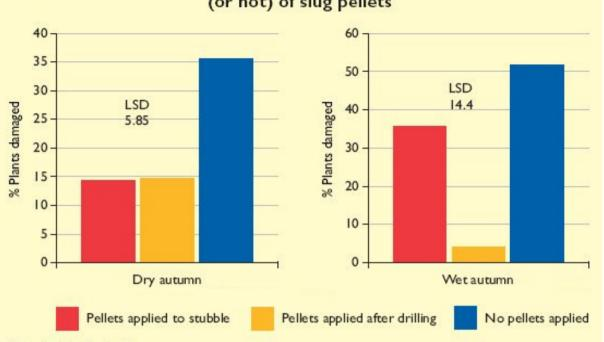


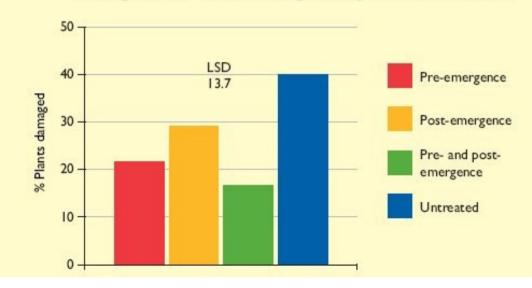
Figure 1. Percentage damage to winter wheat plants following use (or not) of slug pellets



 Conditions dictate best timing for pellet application

LSD = least significant difference

 Pre-emergence applications of pellets with follow up post-emergence if damage seen Figure 2. Effects of slug pellet treatments, applied pre- or postemergence, or both, on slug damage to winter wheat









- Cereal seed treatments (primarily for BYDV) reduce grain hollowing to some extent (Deter, Redigo Deter, NipsIT INSIDE)
- Pellets more baiting points the better
- Use pellets when slugs are on the surface - moist soils, no rain, warm, no wind
- Use all available actives: metaldehyde and ferric phosphate
- Remember 10m from field edge
 you can't apply metaldehyde



The European Agricultural Fund for Rural Development Europe investing in rural areas

Slug management



- Metaldehyde pellet products vary in their metaldehyde content from 1.5% up to 5%.
- Choosing a product containing 5% metaldehyde you limit yourself to one application at most, and you may have to sacrifice the number of baiting points (pellets per m²)
- A 1.5% metaldehyde product (e.g. Appeal, Desire or Trounce) can still maintain a good number of baiting points (>40), and by varying application rates be able to apply 3 or even 4 applications without exceeding the 210 g/ha recommended dose of metaldehyde in the autumn







Baiting points and metaldehyde rates



		- 4				_			_			
TDS Major	Pack size	P/kg	Rate	BPSM	g/ha	Rate	BPSM	g/ha	Rate	BPSM	g/ha	
	15	60,000	7	42	280	5	30	200	4	24	160	1 application only
					100%			71%			57%	
								r				1
Gusto 3%	Pack size	P/kg	Rate	BPSM	g/ha	Rate	BPSM	g/ha	Rate	BPSM	g/ha	
	15	143,000	<u>11.5</u>	164	345	5	72	150	<mark>3.5</mark>	50	105	2 applications @ 3.5kg
					100%			43%			30%	1 application @ 5kg
Appeal 1.5%	Pack size	P/kg	Rate	BPSM	g/ha	Rate	BPSM	g/ha	Rate	BPSM	g/ha	
	20	200,000	7.5	150	112.5	4	80	60	3.5	70	52.5	3 or 4 applications
					100%			53%			47%	
								_				
Trigger 3%	Pack size	P/kg	Rate	BPSM	g/ha	Rate	BPSM	g/ha	Rate	BPSM	g/ha	
	15	67,000	11.7	78	351	7	47	210	5	34	150	1 application only
					100%			60%			43%	







Slugs in potatoes

- Monitor slugs before planting
- Plan months in advance autumn treatment
- Apply at least 2 full-rate pellet treatments (or 4 x half-rate - but remember No. of baiting points and metaldehyde limits)
- Get one application on before crop canopies meet and another at burn down of the crop
- Avoid unnecessary irrigation
- If damage occurring try to lift early
- Be cautious about metaldehyde use
- Ferric phosphate as good as metaldehyde
- Use ferric phosphate and metaldehyde in a programme











Slug damage in store?

- Slugs can be taken into store, particularly during wet conditions at lifting
- Slugs hitch a ride on clods of soil and in tubers
- Slugs will continue to damage potatoes in store
- Ensure soil and damaged tubers that could be harbouring slugs are graded out and tubers washed to be free of soil














Scottish Government Riaghaltas na h-Alba gov.scot





- The world's greatest slug masher is Mr. Poopdeck Platt.
- In one year, 97-year old Platt and his weary, beaten, ductape-covered boots mashed over 45,000 slugs on his property in Alaska







Leatherjackets











for Rural Development Europe investing in rural areas

Annual SAC/SRUC Leatherjacket Survey

Key thresholds

- A density of over 0.6 million grubs per ha in a grassland field is, if left untreated, likely to result in severe damage to any crop subsequently sown into that field in the spring
- A density of over 1 million grubs per ha in a grassland field is likely to markedly reduce the subsequent growth of grass in that field
- A density of over 2.0 million grubs per ha in a grassland field is, likely to result in severe and visible damage to that sward





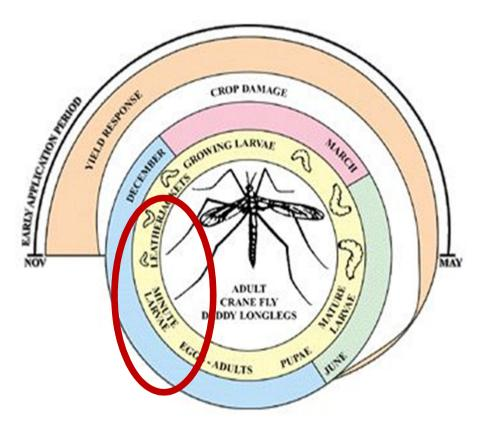
Summary of Leatherjacket Survey Results 2005/06-2016/17

Survey	Mean	Percentages of fields in each population category						
Year	Population (millions/ha)	Over 0.60 million/ha	Over 1.00 million/ha	Over 2.00 million/ha				
2005/06	2.50	85%	75%	39%				
2006/07	2.11	77%	63%	39%				
2007/08	0.32	21%	8%	1%				
2008/09	0.68	38%	26%	7%				
2009/10	1.24	67%	51%	19%				
2010/11	0.67	39%	27%	8%				
2011/12	0.61	33%	19%	5%				
2012/13	1.89	86%	68%	37%				
2013/14	2.54	89%	78%	56%				
2014/15	0.37	23%	8%	1%				
2015/16	0.88	50%	34%	10%				
2016/17	1.63	77%	62%	31%				





Options for leatherjacket management







- Most vulnerable stage of the life cycle
- Winter kill can be impressive
- Bare soil from July-Sept or a non-grass crop will reduce egg laying as they prefer to lay eggs in grass
- Ploughing in the autumn/winter/spring – let birds have a go!
- Delay sowing grass until the autumn

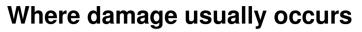


FARM

ADVISORY

SERVICE

Leatherjackets and cereals



First year cereals after ploughing grass leys. Grass reseeds, permanent grass, especially in:

high rainfall areas poorly drained soils

Anticipation and avoidance

In final year of ley, **graze down hard in August/September** to reduce egg-laying by crane fly.

Look out for SRUC leatherjacket population forecasts in February/March.

Soil sample grass for leatherjackets before ploughing - then you know the risk.

Plough ley in January, at least two months before anticipated sowing date of cereals.

Leatherjackets will start feeding voraciously in March and die because of lack of food.

More soil N is released giving higher grain yield, compared with later ploughing.

If winter ploughing not possible, and forecast is high for leatherjacket populations, delay ploughing until late April/early May.









Leatherjackets and cereals



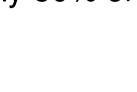
Control




Ploughing helps a lot

- If you know that damaging levels are present before sowing the grass then there is an opportunity to do additional cultivations of the soil thereby killing a greater proportion of the grubs
- Ploughing kills approximately 50% of grubs

pe investing in rural areas







FARM

ADVISORY

SERVICE

Established grass



- If grubs are present at levels high enough to damage grass remaining as grass:
 - At the lower end of the scale (between 1.0 and 2.0 million grubs/ha) then grass may be able to grow away from damage, especially if growing conditions in the spring allow it to do that.
 - Rolling affected fields when the grubs are small may help limit grub movement until such time as the grass can grow away from the damage. But any possible short-term benefit of that would have to be balanced against the likely soil compaction issues that would arise from rolling such fields in mid-winter.
 - An alternative approach would be for the grower to accept that grass yields would be lower from such affected fields and decide to choose to target other fields that year on which to concentrate the necessary forage and fodder production.









A Practical Guide to Integrated Management of Slugs and Leatherjackets



National Advice Hub T: 0300 323 0161 E: advice@fas.scot W: www.fas.scot







Thank You









